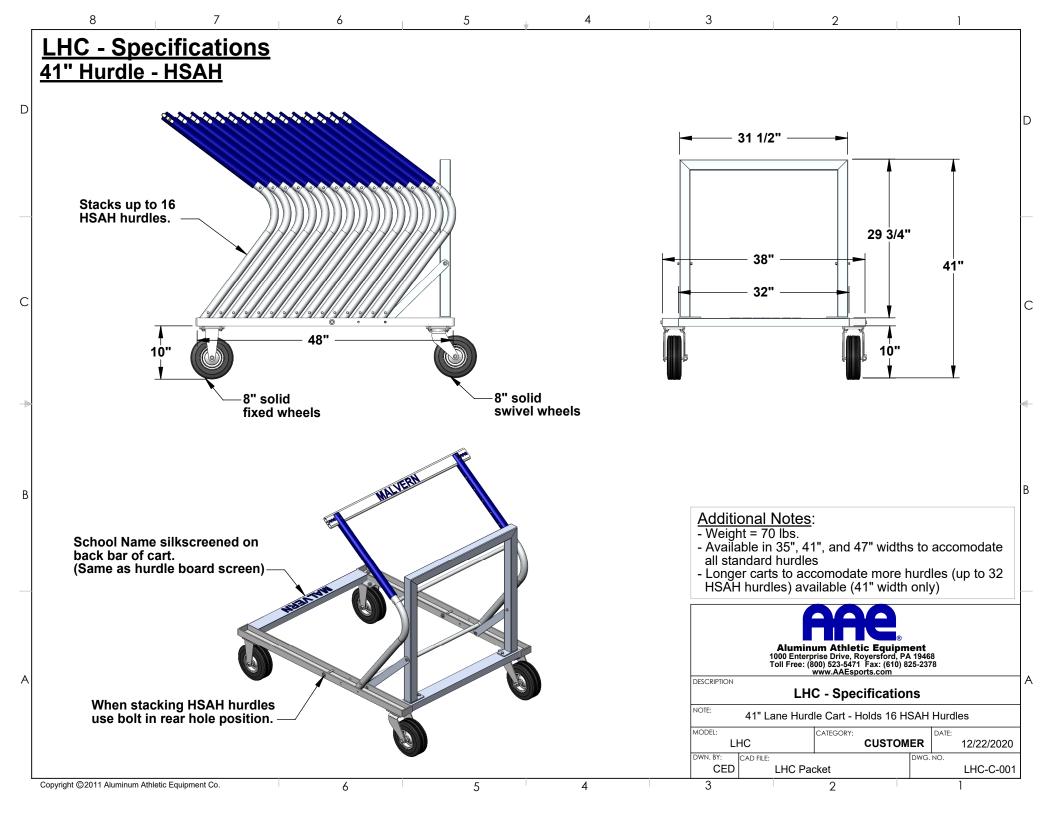
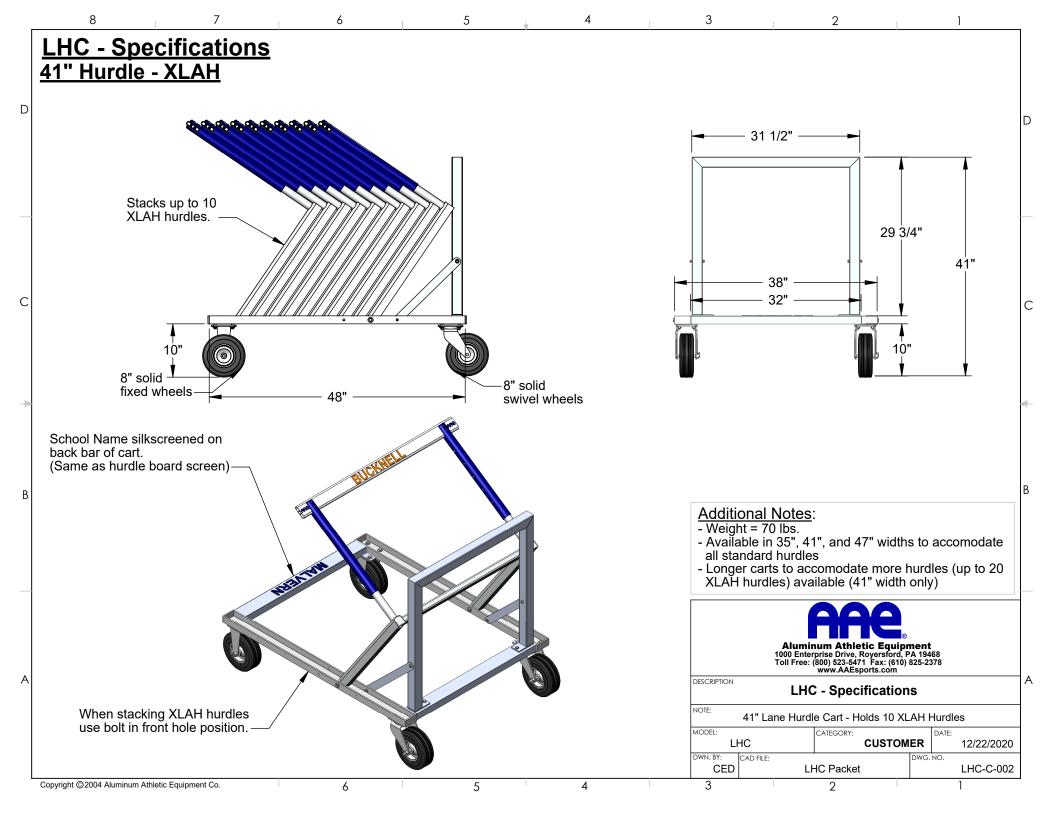
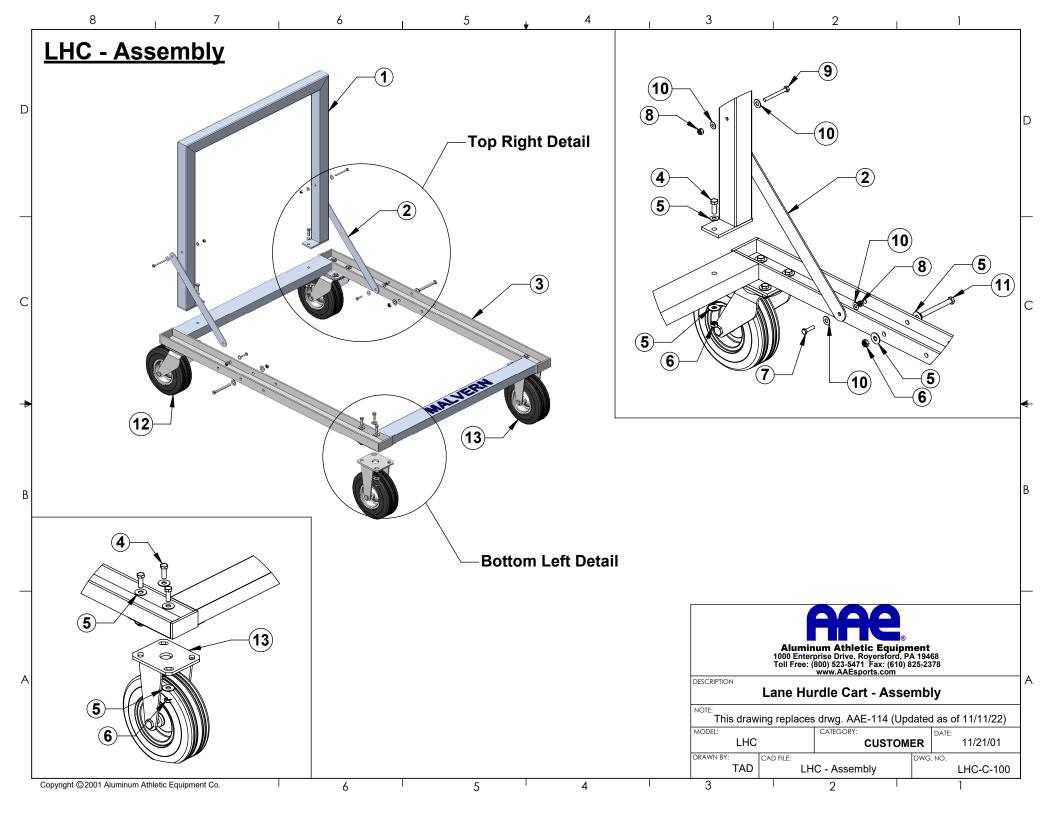
AAE Model No. LHC Lane Hurdle Cart











LHC LANE HURDLE CART PARTS LIST & ASSEMBLY INSTRUCTIONS

PARTS LIST:

Pt.#	ltem	Description	Qty.
1	Handle	31" x 31" welded custom handle	1
2	Support Strap	1-1/2" x 17" aluminum support	2
3	Frame	38" x 48" welded custom frame	1
4	Bolt	3/8"-16 x 1-1/4" hex bolt, s.s.	18
5	Washer	3/8" flat washer, s.s.	40
6	Nut	3/8"-16 nylon-loc nut, s.s.	20
7	Bolt	1/4"-20 x 3/4" hex bolt, s.s.	2
8	Nut	1/4"-20 thin nylon-loc nut, s.s.	4
9	Bolt	1/4"-20 x 2-1/2" steel hex bolt, s.s.	2
10	Washer	1/4" flat washer, s.s.	8
11	Bolt	3/8"-16 x 3-1/2" hex bolt, s.s.	2
12	Swivel Wheel	8" swivel caster (36032) ZP-83-HD-ZKS	2
13	Rigid Wheel	8" rigid caster (36033) ZP-83-HD-ZKR	2

ASSEMBLY:

- 1. Assemble the handle (Item No. 1) to the frame (Item No. 3) using 3/8"-16 x 1-1/4" bolts, nuts & washers (Item Nos. 4,5, & 6).
- Loosely attach the support strap (Item No. 2) to the outside face of the handle using a 1/4"-20 x 2-1/2" hex bolt, nut and flat washers (Item Nos. 8, 9, & 10). Attach the other end of the support strap to the hurdle frame using a 1/4"-20 x 3/4" hex bolt, nut, & flat washers (Item Nos. 7, 8, & 10). Repeat for other support strap on opposite side of hurdle cart. Tighten all bolts securely.
- 3. Install 3/8"-16 x 3-1/2" bolt (Item No. 11) to hurdle frame using a 3/8"-16 nylon-loc nut and flat washers (Item Nos. 5 & 6) in one of the 2 holes provided. Use the rear hole (the hole closest to the handle) when stacking XLAH hurdles, and the forward hole when stacking HSAH hurdles. Repeat for other side. Tighten bolts moderately.
- 4. Attach Swivel Wheels (Item no. 12) to the rear of the hurdle cart (near the handle) using 3/8"-16 x 1-1/4" bolts, nuts, and flat washers (Item Nos. 4,5, & 6). Attach rigid wheels (Item No. 13) to the front of the hurdle cart using the same type of hardware.

FOR TECHNICAL ASSISTANCE, CALL 1-800-523-5471

K:\AAE Data\Product Instructions & Parts Lists\Track & Field\LHC\LHC Assembly Instructions.doc Copyright © 2004 Aluminum Athletic Equipment Co.